

# **PolyKLEAN®** <u>All-Polypropylene Rigid Thermal Bonded Filters</u>



# Featuring:

Consistent filtration throughout the life of the filter for superior quality effluent

5

- Up to ten or more times the service life of competitive filters
- Low operating pressure drop achieves the required flow using fewer filter elements

# Applications Include:

- Industrial Processes
- Coatings
- Food & Beverages
- Oil & Gas Process Fluids
- Chemicals
- Electronics
- Pharmaceuticals

# **PolyKLEAN® Filter Cartridges**

#### Advancing depth filtration through technological innovation

PolyKLEAN filters, manufactured using CUNO's proprietary rigid extrusion bonded technology, are patent pending all-polypropylene depth filter cartridges offering premium features including:

- consistent particle removal efficiencies throughout the filter's life,
- increased surface area for extended filter life,
- low initial pressure drop for enhanced flow, and
- high particle removal efficiencies at high flow rates (flux).

The filter's extended service life results in fewer filter change-outs while its enhanced flow characteristics can typically reduce the number of filters required to achieve a given flow rate. These combined features of PolyKLEAN filters can *significantly reduce total filtration cost*.

### **PolyKLEAN Filter Construction**


The unique PolyKLEAN filter manufacturing process combines the superior process control with the quality assurance enabled by an ISO 9001 certified quality system to provide consistent product performance. The CUNO exclusive manufacturing process provides a high degree of fiber-to-fiber thermal bonding, without the use of binders, to produce a rigid, core-less, filter structure with the following properties:

- does not unload contaminants with increasing differential pressure like typical meltblown filters,
- allows grooves to be machined into the upstream surface, without tearing or melting the filter structure, providing more than double the effective surface area, and
- exhibits exceptionally low differential pressure for a given filter rating.

Consistent filtration throughout the service life of a depth-style filter depends on how well the filter's structure tolerates fluctuations in operating conditions - including contaminant loading and differential pressure. Flexible structures, such as those found in typical meltblown and string-wound filters, tend to compress and change porosity with increased pressure, while rigid structures do not (Photo 1). Media compression can result in short filter life because the pores collapse and ultimately close.

| Feature   | Benefit   |  |  |  |  |
|---|---|--|--|--|--|
| • Rigid depth filter construction   | <ul> <li>Eliminates unloading at high differential pressure</li> <li>Efficient removal of deformable materials</li> <li>Consistently superior particle removal throughout filter life and at high flow rates (flux).</li> </ul> |  |  |  |  |
| <ul> <li>Enhanced contaminant holding capacity</li> </ul>   | <ul> <li>Fewer filter change outs</li> <li>Long filter life</li> </ul>  |  |  |  |  |
| • Grooved cartridge with extended surface area  | <ul> <li>Promotes fuller utilization of the depth-matrix</li> <li>Long filter life</li> </ul>   |  |  |  |  |
| <ul> <li>All polypropylene construction</li> </ul>  | <ul> <li>Compatibility in a wide range of applications and operating conditions</li> <li>No adhesives, binders, surfactants, lubricants</li> </ul>  |  |  |  |  |
| <ul> <li>Materials of construction listed in FDA 21CFR and<br/>ANSI / NSF Standard 42 and 61 certified</li> </ul> | <ul> <li>Complies with regulations for food and beverage contact</li> <li>Approved for use in potable water applications</li> </ul>   |  |  |  |  |
| Core-less filter structure  | <ul> <li>Ease of disposal via incineration or shredding</li> </ul>  |  |  |  |  |
| ◆ Continuous integral length filter element (up to 40")   | <ul> <li>No bond joints to break</li> <li>Easy to install</li> </ul>  |  |  |  |  |







Media compression can also cause the filter to release already held particles. The robust PolyKLEAN filter captures and retains contaminant within its rigid filter matrix, even under increasing differential pressure. In addition, the unique depth filter structure of the PolyKLEAN filter provides a significant increase in contaminant holding capacity and provides greater flow capacity at a given pressure.

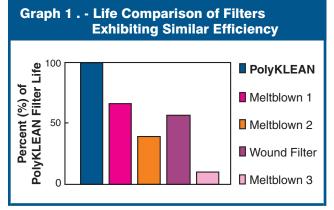
Unlike soft meltblown and string-wound filters that require core support, the PolyKLEAN filter is self-supporting and is grooved to provide greater than twice the surface area. The increase in surface area prevents premature blinding of the outer surface by large particles and gels and promotes fuller utilization of the depth-matrix. The result is significantly longer life than competitive cartridges.

### **PolyKLEAN Filter Performance**

PolyKLEAN filters exhibit superior filtration characteristics. The rigid construction allows for enhanced performance compared to other filter structures with equivalent removal ratings.

#### **Superior Service Life**

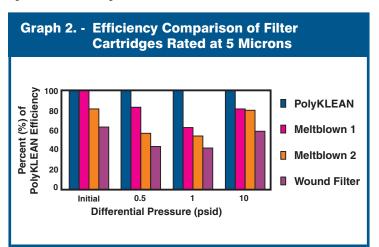
Extensive testing of PolyKLEAN filters has demonstrated an appreciable advantage in service life. Graph 1 compares rigid PolyKLEAN filters to typical meltblown and string-wound filters of equivalent efficiency. All filters were challenged under identical conditions. Comparison of test results, when test filters are subjected to the same contaminant load up to 20 psid, shows the relative life of the test filters. As depicted, PolyKLEAN filters typically provide nearly twice the life of its closest competitor, and up to10 times or more the life of some competitive filters.



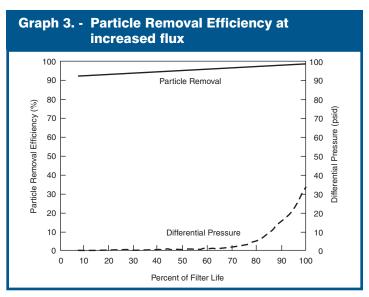
#### **Consistent Removal Efficiency**

The rigid PolyKLEAN structure resists deformation, filter by-pass, compression, and particle unloading. This allows PolyKLEAN filters to achieve excellent filtration efficiency up to its recommended change-out pressure (35 psid), while typical melt blown and wound structures exhibit significant drops in removal efficiency at much lower differential pressures ( $\leq 10$  psid).

To demonstrate the PolyKLEAN filter's removal consistency, efficiency at four sampling points (initial, 0.5 psid, 1 psid, and 10 psid) was measured on PolyKLEAN filters and typical melt blown and wound structures. All equivalently rated filters were tested under the same conditions to enable direct comparison. As shown in Graph 2, PolyKLEAN filters display a stable, consistently higher contaminant removal throughout the duration of the test. Note that the other melt blown and string wound structures yield erratic removal and as such can not provide predictable performance even under controlled conditions of uniform contaminant loading and pressure.



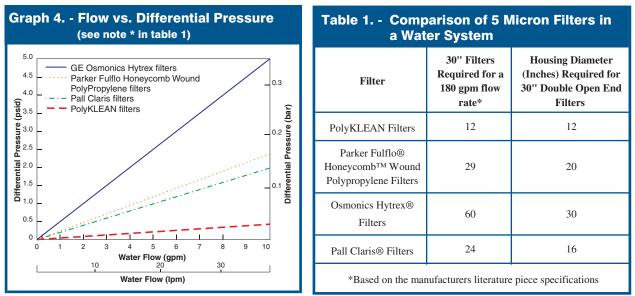
PolyKLEAN filters are also capable of delivering consistent particle removal efficiencies at high fluid flux (flow rate per surface area). This capability is demonstrated in Graph 3 which shows both removal efficiency and differential pressure results from tests conducted with 25u PolyKLEAN cartridges at a fluid flux of 18 gpm per 10-inch length - six times higher than typical design flux for cartridge filters. Because of its rigid structure and high contaminant holding capability, PolyKLEAN cartridges are able to maintain high particle removal efficiencies throughout the life of the filter at this high flux.



This consistent performance capability at high fluid flux makes PolyKLEAN an effective solution for systems where smaller housing size is desirable because of physical limitations or budgetary constraints. Utilizing PolyKLEAN cartridges at higher flux can also be beneficial for low contaminant load systems.

#### Lower Initial Differential Pressure

The unique design and construction of the PolyKLEAN element allows for significantly lower pressure drop when compared to competitive elements. Graph 4 clearly demonstrates the PolyKLEAN flow advantage when compared to other 5µm rated competitive meltblown and wound cartridges. For a given differential pressure, PolyKLEAN filters yield flows up to ten times that of competitive filters. When sizing a system for a given process flow rate, this is a significant advantage and translates into lower capital investment for filter housings and fewer cartridges to purchase. For example, as shown in Table 1, in a process with a water flow rate of 180 gpm and a maximum clean pressure drop of 0.5 psid, a PolyKLEAN filters significantly fewer cartridges and smaller filter vessels (compared to competitive filters) for greatly reduced capital costs.



Fulflo and Honeycomb are trademarks of Parker Hannifin Corporation, Hytrex is a trademark of GE Osmonics , and Claris is a trademark of Pall Corporation

#### **PolyKLEAN Filter System Sizing**


| Table 2 PolyKLEAN Filter Specific Pressure Drop (SPD) |  |  |  |  |  |  |
|---|--|--|--|--|--|--|
| Nominal Rating (µm)                                   | Specific Pressure Drop per 10" filter<br>(psid/gpm-Cp) | Specific Pressure Drop per 10" filter<br>(mbar/lpm-Cp) |  |  |  |  |
| 1   | 0.073  | 1.330  |  |  |  |  |
| 5   | 0.042  | 0.765  |  |  |  |  |
| 10  | 0.025  | 0.455  |  |  |  |  |
| 25  | 0.015  | 0.273  |  |  |  |  |
| 50  | 0.010  | 0.182  |  |  |  |  |
| 75  | 0.006  | 0.109  |  |  |  |  |

To size a system of PolyKLEAN filters, flow vs. differential pressure data is provided in Table 2.

To calculate filter's clean pressure drop for Newtonian fluids, use the following formula in conjunction with the Specific Pressure Drop Values. The Specific Pressure Drop values may be effectively used when three of the four variables (Viscosity, Flow, Differential Pressure, and Cartridge Grade) are set. Care must be taken when sizing PolyKLEAN filtration systems. Select a filter housing that will accept at least the required number of 10 inch filter elements, and ensure that the total system flow does not exceed the maximum housing flow rating.

# **PolyKLEAN Filter Applications**

| Industrial   |  |
|--|--|
| <ul> <li>Plating</li> <li>De-salination plants</li> <li>Pulp &amp; paper</li> <li>Additives</li> </ul> | <ul> <li>Process cooling water</li> <li>Parts washing</li> <li>Peroxide</li> <li>Mechanical seals</li> </ul> |
| Coatings   |  |
| <ul> <li>Resin manufacturers (water &amp; solvent)</li> <li>Trade, architectural paint</li> </ul>      | ♦ Ink  |
| Food & Beverage  |  |
| <ul> <li>Bottled water</li> <li>Ready-To-Drink Beverages</li> </ul>                                    | <ul><li>Soft drinks</li><li>Juice</li></ul>  |
| Oil & Gas  |  |
| <ul> <li>Amine &amp; glycol</li> <li>Prefiltration in waterflood</li> </ul>                            | <ul> <li>Process cooling water</li> <li>Completion fluid</li> </ul>  |
| Chemical   |  |
| <ul> <li>PE-PP</li> <li>Intermediate grade chemicals</li> </ul>  | <ul> <li>PVC-VCM</li> <li>Herbicides, pesticides</li> </ul>  |
| Electronics  |  |
| <ul> <li>Printed Circuit Boards</li> <li>CMP slurries</li> <li>Electronic Capacitors</li> </ul>        | <ul> <li>Video Dispalys</li> <li>Pre-RO</li> <li>CD/DVD</li> </ul>   |
| Pharmaceutical   |  |
| <ul> <li>Pre-RO</li> <li>Bulk pharmaceutical chemicals</li> <li>Particle control in WFI</li> </ul>     | <ul> <li>Rinse water</li> <li>Active pharmaceutical ingredients</li> </ul>                                   |



# **PolyKLEAN Filter Cartridge Specifications**

| Construction                                 |   |  |  |  |
|--|---|--|--|--|
| ilter Media, End Connector                   | Polypropylene   |  |  |  |
| askets & O-ring Options (see ordering guide) | Silicone, Fluorocarbon, EPR, Nitrile, and Polyethylene  |  |  |  |
| Dperating Conditions                         |   |  |  |  |
| Iaximum Operating Temperature                | 176° F (80°C)   |  |  |  |
| laximum Differential Pressure                | 15 psid @ 176°F (1.0 bar @ 80°C)<br>25 psid @ 140°F (1.7 bar @ 60°C)<br>60 psid @ 68°F (4.1 bar @ 20°C) |  |  |  |
| ecommended Change-out Differential Pressure  | 35 psid @ 68°F ( 2.4 bar @ 20°C)  |  |  |  |
| Cartridge Dimensions                         |   |  |  |  |
| side Diameter (nominal)                      | 1.1" (28 mm)  |  |  |  |
| utside Diameter (nominal)                    | 2.6" (66 mm)  |  |  |  |
| ength (nominal) see ordering guide           | 9 ¾ - 40" (248 - 1016 mm)   |  |  |  |
| Regulatory                                   |   |  |  |  |

### PolyKLEAN filters have been certified to ANSI/NSF Standard 42 and 61

### **Chemical Compatibility**

The 100% polypropylene construction provides excellent chemical compatibility in many demanding process fluid applications. Compatibility is influenced by process operating conditions. PolyKLEAN cartridges should be tested under actual conditions to determine compatibility.

| Table 4 Fluid Compatibility |              |                     |              |                      |              |  |  |
|-----------------------------|--------------|---------------------|--------------|----------------------|--------------|--|--|
| Chemical                    | Temperature  | Chemical            | Temperature  | Chemical             | Temperature  |  |  |
| Acetic Acid 20%             | 160°F (71°C) | Hydrogen Peroxide   | 100°F (38°C) | Sodium Carbonate     | 160°F (71°C) |  |  |
| Alkanolamines               | 140°F (60°C) | Methyl Ethyl Ketone | 70°F (21°C)  | Sodium Hydroxide 70% | 160°F (71°C) |  |  |
| Ammonium Hydroxide 10%      | 160°F (71°C) | Mineral Oil         | 70°F (21°C)  | Sulfuric Acid 20%    | 160°F (71°C) |  |  |
| Bleach 5.5%                 | 120°F (49°C) | Nitric Acid 20%     | 120°F (49°C) | Sulfuric Acid 70%    | 160°F (71°C) |  |  |
| Ethylene Glycol             | 160°F (71°C) | Potassium Hydroxide | 140°F (60°C) | Urea                 | 160°F (71°C) |  |  |

# **Scientific Applications Support Services (SASS)**

Dedicated technical support teams comprised of CUNO scientists and engineers are available to provide application specific recommendations for the most effective and economical filtration system. In addition to comprehensive testing and analyses conducted in advanced laboratories at CUNO Incorporated, the SASS staff can also perform on site-testing at customer's facilities. Contact your CUNO Distributor for more information

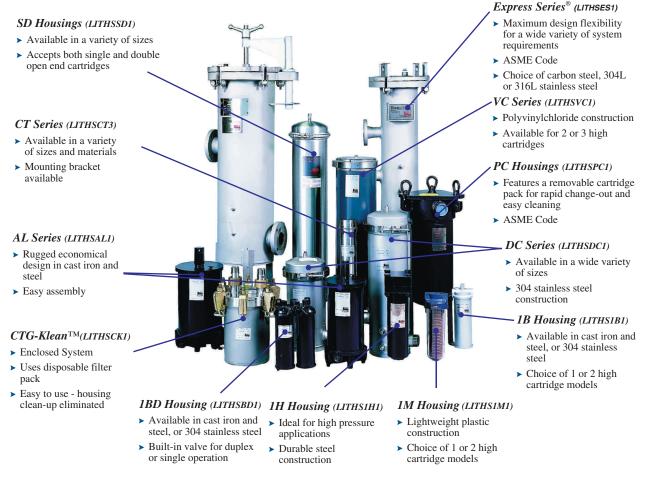




CUNO is a U.S. based multinational company with distribution and manufacturing sites worldwide. Global manufacturing sites together with trained stocking distributors and state-of-the-art laboratory facilities bring quality solutions to challenging filtration applications.

### **CUNO Filter Housings**

CUNO manufactures a full line of industry standard filter housings to meet most application requirements. Models are available for both gas and liquid service in a wide range of construction materials, from plastics to ASME Code with 316L stainless steel, to suit a variety of application needs. For more information about CUNO filter housings, consult your local CUNO distributor and ask for the literature listed below.




- ES Series housing the ES series filter housing is a durable high volume filter housing constructed from 316L stainless steel or carbon steel. With a cartridge capacity from 12- to 480- 10 inch filter elements, the ES filter housing can accommodate a wide range of flow requirements. For more information, ask your local CUNO Distributor for brochure LITCHSES1
- ♦ AL and CT Filter Housings AL and CT filter housings offer a wide range of sizes from one cartridge to eighteen cartridges. For more information, ask your local CUNO Distributor for brochure LITHSAL1 and LITHSCT3.
- DC & SD Filter Housings DC and SD filter housings offer a low cost alternative for low volume filtration. Constructed from reliable 304Lstainless steel (Model DC) or 316L stainless steel (Model SD), these housings are available for a wide range of flow rates and applications. For more information, ask your local CUNO Distributor for brochure LITHSDC1 and LITHSSD1.
- ◆ **PolyKLEAN filters are available for use in a CTG-Klean™ System**. This unique system design provides a totally enclosed system using separate pressure vessel and filter pack to isolate process fluid from housing. This system generally reduces the clean-up costs involved with filter change-out while protecting the work environment and the operator from exposure to the process fluid. Ask your local CUNO distributor for brochure LITCCK001.

### **PolyKLEAN Filter Cartridge Ordering Guide**

| Ctg. Type             | Length             | Grade            | Material           | Surface     | Packaging       | Ring Support    | End Modification               | Gasket/O-Ring           |
|-----------------------|--------------------|------------------|--------------------|-------------|-----------------|-----------------|--------------------------------|-------------------------|
|                       | <b>09</b> - 9 ¾"*  | <b>Y</b> - 1μm   | 16 - Polypropylene | G - Grooved | <b>2</b> - Bulk | <b>0</b> - None | <b>B</b> - 226 O-Ring & Spear  | A - Silicone            |
| <b>RT -</b> PolyKLEAN | <b>10</b> - 10"    | <b>B</b> - 5 μm  |                    |             |                 | -               | C - 222 O-Ring & Spear         | <b>B</b> - Fluorocarbon |
|                       | <b>19</b> - 19 ½"* | <b>C</b> - 10 µm |                    |             |                 |                 | F - 222 O-Ring & Flat Cap      | C - EPR                 |
|                       | <b>20</b> - 20"    | <b>F</b> - 25 μm |                    |             |                 |                 | N - None                       | <b>D</b> - Nitrile      |
|                       | <b>29</b> - 29 ¼"* | <b>L</b> - 50 μm |                    |             |                 |                 | P -Polypropylene Core Extender | G- Polyethylene**       |
|                       | <b>30</b> - 30"    | <b>Q</b> - 75 μm |                    |             |                 |                 | Q - Cap without Spring         | H - Clear Silicone      |
|                       | <b>39</b> - 39"*   |                  | •                  |             |                 |                 | R - Cap with Spring            | N - None **             |
|                       | <b>40</b> - 40"    | 1                |                    |             |                 |                 |                                | *                       |

\* Available with N or P end modifications only

\*\* Available with N, P, Q, or R end modifications only





#### **Cuno** Incorporated

400 Research Parkway Meriden, CT 06450, U.S.A. Tel: (800) 243-6894 (203) 237-5541 Fax: (203) 630-4530 www.cuno.com

www.cuno.con LITCPOLYKLN.1105

CUNO Latina Ltda Rua Amf Do Brasil 251 18120 Mairinque-Sp Brazil

CUNO Ltd 21 Woking Business Park Albert Drive Woking, Surrey GU215JY United Kingdom

CUNO Pacific Pty Ltd 140 Sunnyholt Road Blacktown, NSW 2148 Australia

CUNO K.K. Hodogaya Station Building 6F 1-7 Iwai-cho, Hodogaya-ku Yokohama 240 Japan

CUNO Filtration Asia Pte Ltd 2A Tuas Avenue 12 Singapore 693023

Cuno Filtration Shanghai Co, Ltd No. 2 Xin Miao San Rd, Xin Miao Town, Song Jiang District, Shanghai. China. 201612