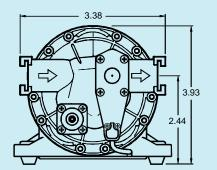
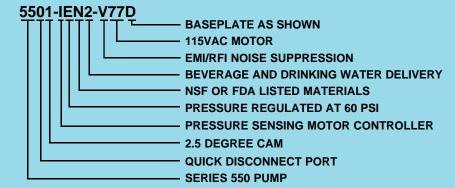
AQUAJET 550 SERIES PUMP

Model: 5501-IEN2-V77D



IDENTIFYING THE PART NUMBER:



SPECIFICATIONS:

MOTOR:

TYPE: 115 VAC, Permanent Magnet, Totally Enclosed, Non-Ventilated LEADS:

18 AWG, 6' Long Power Cord

TEMP. LIMITS: For User Safety, Optimal Performance, and Maximum Motor Life, This Motor is Equipped with a

Thermal Protector that Limits the Motor Shell Temperature to 160°F (71°C), as Shown on the Heat

Rise Graph.

DUTY CYCLE: See Heat Rise Graph

Factory Set to Approximately 60 PSI. PRESSURE CONTROLLER:

5 Chamber Diaphragm Pump, Self Priming, **PUMP DESIGN:**

Capable of Being Run Dry

TYPICAL APPLICATION: Beverage and Drinking Water Delivery

Meets NSF Requirements MATERIALS:

PUMP HOUSINGS: Polypropylene **VALVES: EPDM**

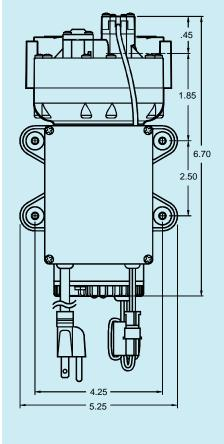
DIAPHRAGM: Santoprene **FASTENERS: Stainless Steel CONTROLLER HOUSING: Aluminum**

LIQUID TEMPERATURE: 140°F (60°C) Max.

PRIMING CAPABILITIES: 9 Feet

FITTINGS:

| | | HOSE BARB SIZE | | |
|------------------|----------|----------------|---------|---------|
| TYPE | SHAPE | 1/2" | 5/8" | 3/4" |
| QUICK DISCONNECT | STRAIGHT | QBS-554 | QBS-555 | QBS-556 |
| QUICK DISCONNECT | ELBOW | QBE-554 | QBE-555 | QBE-556 |



WEIGHT: 8 lbs.



Aquatec Water Systems, Inc. 17422 Pullman Irvine, CA 92614

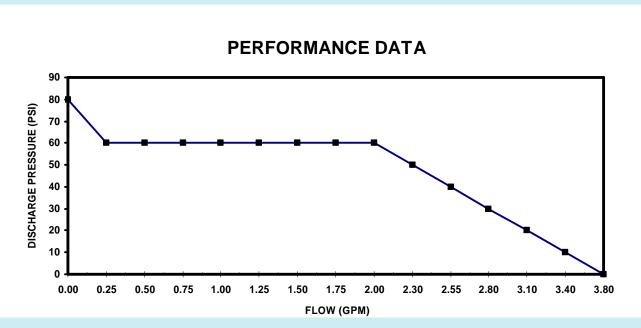
Sales: 949-225-2200 Fax: 949-225-2222

www.aquatec.com

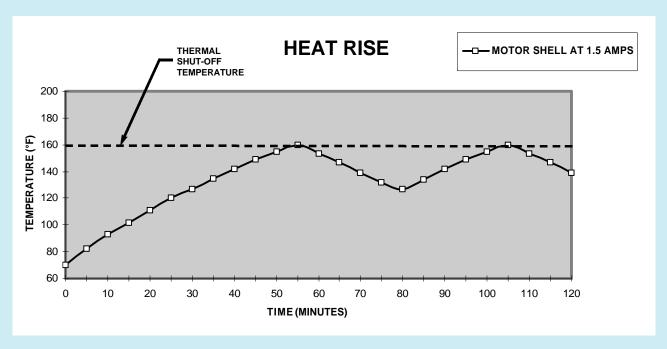
DOCUMENT: DS5501-IEN2-V77D ISSUED: 6/11/02 REVISED: 6/11/02

AQUAJET 550 SERIES PUMP

Model: 5501-IEN2-V77D



PERFORMANCE MEASURED WITH FLOODED INLET (0 PSI), 70°F (21°C) AMBIENT AND WATER TEMPERATURE, AND VOLTAGE CONTROLLED AT 115 VAC. FLOWS WERE RECORDED AFTER TEMPERATURES HAD STABILIZED. POSITIVE INLET PRESSURE WILL INCREASE THE MAXIMUM FLOW AT THE REGULATED DISCHARGE PRESSURE. MAXIMUM INLET PRESSURE IS 60 PSI.



The Aquajet 550 Series Pump is capable of sustaining continuous running for approximately 55 minutes, as shown in the above Heat Rise graph. The motor is equipped with an auto reset thermal protector that will shut down the system, allowing the components to cool. After approximately 25 minutes the pump will restart.

ALL PERFORMANCE AND HEAT RISE FIGURES ARE APPROXIMATE. ACTUAL VALUES WILL VARY WITH AMBIENT CONDITIONS.